conference.sergs.org

15 th Annual SERGS MEETING

8th- 10th JUNE 2023, ATHENS, GREECE



DYC

Society of European Robotic Gynaecological Surgery



CONTENTS

Welcome Message
2023 Annual Meeting Organising & Scientific Committee
General Information A-Z
Presenter guidelines
Social program
Detailed Program 1
Thursday, 08 June 2023
Friday, 09 June 2023 2
Saturday, 10 June 2023 2
Poster presentations catalogue 2
Faculty List
Sponsors' Section
Sponsors' acknowledgement 3
Industry Sessions 3
Venue & Exhibition floorplans

WELCOME MESSAGE

Dear colleagues,

"Καλώς ήρθατε στην Αθήνα!" (Traditional Greek welcome wish)

We are delighted to welcome you to the **15th Annual SERGS Meeting** that is held in Eugenides Foundation Planetarium, in Athens **between the 8th and 10th June 2023**.

Eugenides Institution or Athens Planetarium (National Observatory of Athens) is a research institute founded in 1842 and one of the oldest research institutes in Southern Europe. It consists of a central 278-seat Amphitheatre with an enormous spherical dome for digital 3D projections and peripherical conference rooms suitable for high-standard venues and suitable to welcome international conferences.

The scientific program includes round table interactive discussions on a variety of topics; demonstration of robotic surgeries, definition of anatomic pathways, medical innovations, robotic systems, and updates in the field of robotic surgery with focus on artificial intelligence and real-time augmented reality software. The conference is also hosting a training session for the certification program, alongside the awards for the best selected oral presentations and videos.

Athens is the capital of Greece and is widely referred as the birthplace of democracy, arts and philosophy. The home of Plato's Academy and Aristotle's Lyceum is in modern times a large cosmopolitan metropolis with vivid industrial, political, maritime and cultural activity.

The city of Athens, the Eugenides Foundation, and the family of SERGS are pleased to **welcome you all!**

Dr. Vasiliki Chatzirafail SERGS 2023 Chair

Mr. Thomas Ind SERGS President



COMMITTEES

2023 Annual Meeting Organising & Scientific Committee

Dr. Vasiliki Chatzirafail - Chair

Members:

Thomas Ind (UK) – SERGS President Rainer Kimming (Germany) – Past President Vanna Zanagnolo (Italy) – President Elect Henrik Falconer (Sweden) – Secretary/Treasurer Thomas Hebert (France) – Vice President Vito Cela (Italy) – Council Member Pluvio Coronado (Spain) – Council Member Marc Barahona (Spain) – Council Member Martin Heubner (Switzerland) - Council Member Stephanie Motton (France) – Council Member Marielle Nobbenhuis (UK) – Council Member Peter Rusch (Germany) – Council Member

Under the auspices



Athens Medical Association







HELLENIC REPUBLIC

REGION OF ATTICA

GENERAL INFORMATION A-Z

APP

Android devices

Search for The Event App by EventsAIR on PlayStore. When you are prompted for a code upon launching the App, insert sergs23

iOS devices

Search for The Event App by EventsAIR on AppStore. When you are prompted for a code upon launching the App, insert sergs23

CSR

SERGS 2023 promotes CSR actions and initiatives which reflect our identity and sense of responsibility to society and people.

What You Can Do

- > Tailor-made Aid Box
- > Create your own amenities box for the Athens Homeless Foundation
- > Support the worldwide movement of Médecins Sans Frontières
- > No portion of food wasted.
- > All leftover food portions will be donated.

Exhibition Operating Hours

All exhibitors are listed in the Industry Section and indicated in Venue Floorplans. The exhibition will run during Meeting dates at the designated areas, during coffee and lunch breaks.

Thursday 08.06.2023 | 08:50-18:30 Friday 09.06.2023 | 08:00-17:30 Saturday 10.06.2023 | 09:00-13:50

Internet

Free Wi-Fi access will be available in all Meeting areas throughout the duration of the SERGS 2023 Meeting (click the "Continue" button that appears on the pop-up banner).

Language

English is the official language of the SERGS 2023. No simultaneous interpretation is provided.

GENERAL INFORMATION A-Z

Venue

Eugenides Foundation

387, Syggrou Avenue, 17564 Paleo Faliro, Athens, Greece T. (+30) 210 94 69 600 W. https://www.eef.edu.gr/en

Registration

Badges

Registration badges will be used during the SERGS 2023 Annual Meeting. Participants will receive their badges upon check-in at the Registrations Desk. For identification purposes and admission to scientific sessions, participants are requested to wear their badges at all times. Admission to Meeting areas will not be allowed without badge identification.

Certificates Of Attendance

A Certificate of Attendance will be sent to all registered participants after the Meeting via email. Participants must complete a survey first and then can receive either certificate of attendance or certificate with CME credits (or both).

Registration Desk

The Registrations Desk and Onsite Secretariat is located on the Ground floor (Syggrou Avenue entrance). *Operating hours:*

Thursday 08.06.2023 | 08:00-18:30 Friday 09.06.2023 | 07:30-17:30 Saturday 10.06.2023 | 08:30-13:50

SERGS Certification exams at Hall No2, Thursday 8/6/23, from 09.00am to 18.00pm.

Local PCO (registration, accommodation, exhibition)



CONVIN S.A. Email: delegates-sergs2023@convin.gr Onsite contact during Meeting dates: +30 6971504248

GENERAL INFORMATION A-Z

Registration Fees

In-person (Physical) Attendance

CATEGORY	ONSITE FEE	
Members	500€	
Non-member Specialists	650€	
Residents / Fellows / Trainees	250€	
Students	50€	
Nurses	150€	
One day admission fee*	150€	

Registration Entitlements: Admission to all meeting sessions | Access to Poster areas | Access to Exhibition area | Coffee and Lunch breaks | Opening Ceremony & Welcome Reception | Certificate of attendance (pdf) | Final program printed & e-book (pdf)

* Registration entitlements will apply for the day of admission only.

CME ACCREDITATION



The 15th Annual SERGS meeting, Athens, Greece, 08/06/2023-10/06/2023 has been accredited by the European Accreditation Council for Continuing Medical Education (EACCME®) with 16 European CME credits (ECMEC®s).

Each medical specialist should claim only those hours of credit that he/she actually spent in the educational activity.

Through an agreement between the Union Européenne des Médecins Spécialistes and the American Medical Association, physicians may convert EACCME[®] credits to an equivalent number of AMA PRA Category 1 Credits[™].

Information on the process to convert EACCME[®] credit to AMA credit can be found at www.ama-assn.org/education/earn-credit-participation-international-activities.

Live educational activities, occurring outside of Canada, recognised by the UEMS-EACCME® for ECMEC®s are deemed to be Accredited Group Learning Activities (Section 1) as defined by the Maintenance of Certification Program of the Royal College of Physicians and Surgeons of Canada."

PRESENTER GUIDELINES

Instructions for Session Chairs / Speakers / Oral Abstract Presenters

If you have a presentation, please make sure you are present at the Venue at least one hour before the start time of your session in order to upload the presentation material you intend to use at the Speakers Ready Room, and that you present yourself to the Chair of the session 15 minutes prior to the starting time. Further details regarding oral presentations are available on the SERGS 2023 website.

The **Speakers' Preview Room** will be located near the entrance of the plenary hall on the 1st floor and will be operating throughout Meeting dates, according to the below schedule:

Thursday 08.06.2023 | 08:00-18:30 Friday 09.06.2023 | 07:30-17:30 Saturday 10.06.2023 | 08:30-13:50

Chairs, Speakers and Oral abstract presenters who are present in Athens should be close to the stage and ready for the session at least 15 minutes before its beginning, to meet the steward/hostess and ensure everything is in place. Chairs are allocated at the panel desk, where chair screens and fixed microphones will be provided to facilitate their assignment. Chairs are advised to be alert and observe time allocation, as they are responsible for the smooth running of their session and the overall program flow.

Instructions for Poster Presenters

Posters can be mounted on Thursday, 08 June at 10:00-12:00, and dismounted on Saturday 10 June at 14:15-15:00.

Posters that are not taken down after that time will be disposed of.

POSTER DIMENSIONS: Maximum allowed is standard A0 size (120cm height x 84cm width) | *ORIENTATION*: Vertical (portrait).

It is essential that presenters clear their poster board promptly and within the time limit, as indicated above. The Meeting Organizers will not be responsible for posters or any material left behind, lost, stolen or damaged.

POSTER VIEWING HOURS: Poster presenters are advised to make themselves available in the Poster Area during official breaks, in order to discuss their findings with other delegates.

SOCIAL PROGRAM

YEARS Party by the beach

Day: Wednesday, 07 June 2023 Location: Bolivar Beach Bar Time: 19:30-22:30 Attire: Casual Anyone who wants to swim, the place is on the beach.

Dome Show

Day: Thursday, 08 June 2023 Location: Meeting venue @ Digital Planetarium Time: 18:50-19:30 Attire: Casual Attendance: gratis for Meeting delegates

Welcome reception

Day: Thursday, 08 June 2023 Location: Meeting venue @ 2nd Peristyle Time: 19:30-22:00 Format: Cocktail buffet Attire: Casual Attendance: included in registration benefits

Acropolis Museum visit

Day: Friday 09 June 2023 Location: Acropolis Museum (guided tour) Time: 18:30-19:30 Attire: casual Attendance: Paid ticket (25.00€) After the visit, guides will walk you to the networking dinner at Royal Olympic Hotel

Networking dinner

Day: Friday 09 June 2023 Location: Royal Olympic Time: 20:00-00:00 Format: Buffet dinner with colleagues in a relaxing atmosphere overlooking the Acropolis hill with live music and dance syrtaki-zorba for everyone Attire: Cocktail attire Attendance: paid ticket (70.00€ early fee, 90.00€ late fee per person)



Time indicated in EEST (UTC+2h)

Thursday, 08 June 2023

		HALL 1
08:00-11:00	NATIONAL SESSIONS: SPANISH SESSION	
	Chair: M. Barahona	
	BENING	
12' talk & 5' discussion	Results of Robotic Suregery in DIE L. Mañalich	
12' talk & 5' discussion	Robotic Surgery of pelvic floor disorders A. Muñoz	
12' talk & 5' discussion	Histerectomy of big uterus, tips & tricks J.M. Martínez	
	MALIGN	
12' talk & 5' discussion	Obesity and Endometrial Cancer, Robotic approach A. Luzárraga	
12' talk & 5' discussion	ICG in LAACC, ATOMIC Study J. Amengual	
12' talk & 5' discussion	Robotic challenges in GynOnc S. Fernández & M. Barahona	
	NEW PROCEDURES	
12' talk & 5' discussion	Robotic Neo-vagina S. Martínez	
12' talk & 5' discussion	Robotic approach of Istmocel E. Velasco	
12' talk & 5' discussion	Robotic Colpectomy P. Coronado	
12' talk & 5' discussion	New Robotic Devices. Colpovision, a revolution in save a manipulation <i>J. Ponce</i>	uterine

	HALL 3
08:00-11:00	NATIONAL SESSIONS: INDIAN SESSION
	INTRODUCTION
15'	Setting up robotics A. Rajanbabu
10'	How to turn it around- Experience of a decade <i>R. Sinha</i>
5'	Discussion
	SESSION 1
15'	Robotic approach to complex ovarian masses R. Joshi
15'	Robotic surgery for cancer cervix - What is the evidence today? <i>R. Ranade</i>
15	Approach to paraaortic node dissection by Robot <i>A. Roy</i>
15	Robotic assisted groin node dissection Y. Kulkarni
15	Robotics & controversies in endometrial cancer M. Srivastava
10'	Discussion
	SESSION 2
15'	Uterosacral nodule Excision - The Robotic techniques <i>R. Sinha</i>
15	Bladder Endometriosis A. Bahadur
15'	Robotic & Endometriosis excision surgery A.S. Kulkarni
15'	Robotic Dermoid cystectomy - Comparison to laparoscopy S. Misra
10′	Discussion



Time indicated in EEST (UTC+2h)

Ν

Thursday, 08 June 2023

		łA	

08:50-12:00	YEARS SESSION
	Chairs: N. Plevris (Greece), D. Balafoutas (Greece), A. Amirthanayagam (UK)
08:50-09:00	Brief Welcome V. Chatzirafail (Greece), T. Ind (UK)
09:00-09:10	Surgical robotic set-up: How to start Ch. Cholett (France)
09:10-09:25	Emergency undocking in the OR <i>M. Kaur</i> (UK)
09:25-09:45	Robotics: The demand for training- What happens when you do not know where to start? P. Coronado (Spain) & Fellow of his choice
09:45-10:00	Trials and Tribulations: setting up a robotic research study C. Uwins (UK)
10:00-10:20	The Great Expectations Debate T. Ind (UK), A. Sickinghe (Netherlands) & Medical Student
10:20-10:30	SERGS CERTIFICATION programme. What's new. D. Galvin (Ireland)
10:30-10:45	10 steps Robotic Myomectomy E. Karatrasoglou (Greece)
10:45-11:00	10 steps Robotic Hysterectomy S. Fernandez (Spain)
11:00-11:42	5-minute presentations and 2-minute conversation of submitted abstracts

	abstracts
11:00-11:07	Robotic surgery in endometrial cancer patients – first Polish experience M. Bizoń, M. Olszewski, K. Mawlichanów, R. Pilka

11:07-11:14Da Vinci Robot-Assisted TLH BSO: A case of densely adherent
bladder
R. Karkia, C. Uwins, J. Chatterjee

11:14-11:21	Patient-specific anatomical 3D models of the female pelvis in robotic urogynecological presurgical planning: comparison of post-processing software for contrast-enhanced CT segmentation G. Misasi, A. Giannini, G. Albanesi M.D., G. Aringhieri, E. Russo, C. Zito, M. Carbone, R. Tintori, M. Caretto, P. Mannella, R. Morganti, V. Ferrari, D. Caramella, T. Simoncini
11:21-11:28	 Evaluation of robotic exposure among gynecological surgeons: Preliminary results of survey from the Young European Advocates of Robotic Surgery (YEARS) S. Fernandez-Gonzalez, C. Uwins, E. Karatrasoglou, A. Amirthanayagam, A. Muñoz Solano, C. Collet, D. Galvin, D. El-Hamamsy, M. Manpreet Kaur
11:28-11:35	Robotic in bag morcellation - Simple step by step technique S. Wali, M. Kaur, J. Ahmed, A. Raza
11:35-11:42	When the gold standard fails: Infection and vaginal mesh erosion after cervicosacropexy M. Caretto, I. Catrambone, A. Giannini, E. Russo, T. Simoncini
11:42-12:00	Learning curve for lymph node assessment A. Muñoz (Spain)

HALL 1

11:00-12:00 SERGS ANNUAL GENERAL MEETING (AGM)

HALL 3

11:00-12:30	NATIONAL SESSIONS: TURKISH SESSION
	Moderators: I. Dunder, M. Gungor
11:00 -11:10	Complex Hysterectomy by Robotic Surgery: Tips and Tricks M.M. Naki
11:10 -11:20	Robotic Sentinel Lymph Node Mapping in Endometrial Cancer S. Taskin
11:20 -11:30	Robotic-assisted Approach for Adnexial Mass D. Basaran
11:30 -11:40	Minimally Invasive Approach for Tubo-ovarian Abscesses D. Vatansever

12

15th Annual SERGS Meeting

June 8-10, 2023, Athens, Greece





Time indicated in EEST (UTC+2h)

	Thursday, 08 June 2023
11:40 -11:50	Robotic Surgery in Early Ovarian Cancer H. Sozen
11:50 -12:00	Robotic Pelvic Isolated Lymphadenectomy in Recurrent Cervical Cancer <i>S. Acikgoz</i>
12:00 -12:10	Systematic Pelvic Lymph Node Dissection in Endometrial Cancer T. Toptas
12:10 -12:20	Robotic Resection of Deep Infiltrating Endometriosis of the Parametrium <i>E. Karabuk</i>
12:20 -12:30	Robotic-assisted Extraperitonel Paraaortic Lymphadenectomy in Locally Advanced Cervical Cancer <i>S. Karakas</i>

	MAIN HAL	L	
13:00-14:00	ACADEMIC SESSION 1		
	Chairs: N. Akrivos (Greece), N. Vlachos (Greece)		
13:00-13:30	Team work at the Rally Acropolis Race -Team work in the OR and safety in the use of power K. Stefanis & K. Lathouras (Greece)		
13:30-13:45	Big Data in Robotics A. Tailor (UK)		
13:45-14:00	Economic impact of robotics T. Ind (UK)		

	MAIN HALL
INDUSTRY SPONSORED SYMPOSIUM 1	
	See page 31

12:00-12:30 LIGHT LUNCH

SERGS 2023 MAIN CONFERENCE

	MAIN HALL
12:30-13:00	WELCOME
12:30-12:45	Welcome Addresses T. Ind (UK), A. Tserkezoglou (Greece), V. Chatzirafail (Greece)
12:45-13:00	15 years of SERGS A. Maggioni (Italy)

MAIN HALL 14:30-15:30 EDUCATIONAL VIDEOS 1 Chairs: I. Koutoukos (Greece), V. Chatzirafail (Greece) 14:30-15:00 Tips and tricks during robotic surgery for endometriomasendometriosis *M. Orady (USA)* 15:00-15:30 Deep infiltrated endometriosis *L. Mereu (Italy)*

14:30-15:30 NATIONAL SESSIONS: GERMAN SESSION

HALL 1

15:30-16:00 COFFEE BREAK – EXHIBITION VIEWING – POSTER VIEWING

14:00-14:30



Time indicated in EEST (UTC+2h)

Thursday	7 110 111	no 2022

	HALL 1
15:30-17:00	NATIONAL SESSIONS: ITALIAN SESSION
	Chairs: A. Maggioni, V. Zanagnolo, V. Cela
	Robotic Myomectomy M. Gabbanini Discussant: T. Bignardi
	Robotic assisted pelvic floor reconstructive surgery: an international Delphi study of expert users A. Panattoni Discussant: G. Perniola
	ICG during partial Cystectomy for Bladder endometriosis and ovarian endometrioma stripping <i>F. Alessandri</i> <i>Discussant: M.T. Achillare</i>
	Anatomical anomalies in patient with endometrial cancer S. Tamburro Discussant: T. Simoncini
	Robotic Assisted Laparoscopic Myomectomy P. Giampaolino Discussant: V. Di Donato
	Robotic treatment of deep endometriosis V. Zizioli Discussant: L. Mereu
	MAIN HALL
16:00-16:30	INDUSTRY SPONSORED SYMPOSIUM 2

See page 31

		MAIN HALL
16:30-18:00	EDUCATIONAL VIDEOS 2	
	Chairs: D. Baltogiannis (Greece), E. Tsako S. Chandakas (Greece)	os (Greece),
16:30-16:50	Robotic Myomectomy V. Chatzirafail (Greece)	
16:50-17:10	Robotic Hysterectomy N. Plevris (Greece)	
17:10-17:35	Robotic Sacrocolpopexy R. Joukhadar (Germany)	
17:35-18:00	Robotic Pectineal Suspension D. Bolovis (Germany)	15th Annual SERGS Meeting
		I STR ANNUAL SEKGS MEETIN

	HALL 1
17:00-18:00	ORAL & VIDEO PRESENTATIONS 1
	Chairs: M. Nobbenhuis (UK), G. Vorgias (Greece)
17:00-17:06	Robotic technology failures in gynaecological cancer surgery are rare but emphasise the need of ongoing training and education of theatre staff <i>M.H.D. Taniacao, N. Gomes, M.A. Shiraz, M. Nobbenhuis, T. Ind</i> (UK)
17:06-17:12	Robotic surgery in deep infiltrating endometriosis: infertility outcomes L. Del Secco, I. Catrambone, A. Panattoni, F. Papini, V. Cela (Italy)
17:12-17:18	Robotic mesh supported pectopexy for apical prolapse R. Torres, A. Palmas, L.V. Pinto, H. Nabais (Portugal)
17:18-17:24	Impact of Surgery on Surgeon Health (ISSUE): Route of surgery and cognitive workload A. Amirthanayagam, M. Zecca, S. Barber, B. Singh, E.L Moss (UK)
17:24-17:30	Fluorescent-image-guided pelvic lymph node dissection with radical hysterectomy using the da Vinci SP robotic platform Y.J. Lee, Y.J. Lee, JY. Lee, E.J. Nam, S. Kim, Y.T. Kim, S.W. Kim (South Korea)
17:30-17:36	Robotic surgery 10-years' experience of single gynecological center A. Popov, A. Fedorov, A. Koval, S. Tyurina, E. Efremova, Y. Sopova, M. Belousov, A. Idashkin, I. Kloushnikov, G. Nessen, A. Chereshnevskaya, G. Saribekia (Russia)
17:36-17:42	Sentinel Lymph Node Detection in robotic surgery, in early-stage endometrial cancer <i>M. Gabbanini, A. Gatti, G. Centini, E. Zupi</i> (Italy)
17:42-17:48	Robotic-assisted laparoscopy (RAL) versus conventional laparoscopic surgery (CL) for severe endometriosis in a BSGE accredited Endometriosis Centre – Preliminary results Z. Koukouli, K. Coombe, B. Whitlow (UK)
17:48-18:00	Discussion

17



Time indicated in EEST (UTC+2h)

Thursday, 08 June 2023

MAIN HALL

18:00-18:30 KEYNOTE LECTURE: 100 years of evolution in surgery – From ether dome to AR

Chairs: A. Tserkezoglou (Greece), V. Chatzirafail (Greece)

Keynote Speaker: M. Canis (France)

18:50-19:30 DOME SHOW - Vo	yage Through The Galaxy
----------------------------	-------------------------

See page 9

19:30-22:00 WELCOME RECEPTION

See page 9



DETAILED PROGRAM

Time indicated in EEST (UTC+2h)

Friday, 09 June 2023

	MAIN HALL
08:00-09:00	ORAL & VIDEO PRESENTATIONS 2
	Chairs: E. Karatrasoglou (Greece), D. Bolovis (Germany)
08:00-08:06	Recurrence rate and survival of endometrial cancer patients treated with robotic surgery M. Pickering, M. Nikolopoulos, V. Mitsopoulos, I. Biliatis, A. Innamaa, J. Lippiatt (UK)
08:06-08:12	Robotic Assisted Radical Parametrectomy with Bilateral Pelvic Lymph Node Dissection in Cervical Cancer <i>R. Ranade, G.R. Abhirami, S. Dhevi, M. Saraswat</i> (India)
08:12-08:18	Impact of patient body mass index on post-operative recovery from robotic-assisted hysterectomy A. Amirthanayagam, M. Wood, L. Teece, A. Ismail, R. Leighton, A. Jacob, S. Chattopadhyay, Q. Davies, E.L. Moss (UK)
08:18-08:24	Two-step sentinel lymph node mapping in endometrial cancer staging using the da Vinci SP system K. Seon, Y. Lee, J. Lee, E. Nam, S. Kim, Y. Kim, S. Kim (South Korea)
08:24-08:30	Robotic Colopexy and Cervicopexy: A Single Center Experience J.M. Martínez-García, P. Ledesma-Díaz, R. Guevara, M. Barahona, M. Campos, J. Ponce (Spain)
08:30-08:36	Robotic Treatment for Symptomatic Isthmocele: Video Case Report J.M. Martínez-García, M. Barahona, A. García-Tejedor, M. Castilla-Rodriguez, S. Pérez-Cartón, J. Ponce (Spain)
08:36-08:42	MIRRORS ICG: perfusion assessment using Indocyanine green (ICG) peritoneal angiography during robotic interval cytoreductive surgery for advanced ovarian cancer C. Uwins, A. Michael, S. Skene, H. Patel, P. Ellis, J. Chatterjee, A. Tailor, S. Butler-Manuel (UK)
08:42-08:48	Robot-assisted transabdominal cerclage M. Janošík, P. Dzvinčuk, R. Pilka, K. Sobková, S. Buláková (Czech Republic)
08:48-09:00	Discussion



Time indicated in EEST (UTC+2h)

Friday, 09 June 2023

	MAIN HA	LL.
09:00-10:30	EDUCATIONAL VIDEOS 3	
	Chairs: F. Demirkiran (Turkey), G. Maos (Cyprus)	
09:00-09:30	En-block hysterectomy and bilateral sentinel lymph nodes <i>I. Biliatis (UK)</i>	
09:30-10:00	Sentinel node technique – Pelvic lymphadenectomy – Tips and tricks <i>V. Zanagnolo (Italy)</i>	
10.00 10.20	Paraartic lymphadonoctomy	

10:00-10:30Paraortic lymphadenectomyJ. Ponce (Spain)

10:30-11:00 COFFEE BREAK – EXHIBITION VIEWING – POSTER VIEWING

MAIN HALL

11:00-12:30	BENIGN SESSION
	Chairs: G. Vorgias (Greece), R. Sinha (India)
11:00-11:18	The role of robotic surgery in obese and in elderly women <i>N. Elkington</i> (UK)
11:18-11:36	Hysterectomy – Tips and tricks for bulky uterus – Safe morcellation <i>M. Orady</i> (USA)
11:36-11:54	Safety in robotic surgery(endobags-manipulators-techniques) <i>F. Köse (Turkey)</i>
11:54-12:12	State of art endometriosis T. Hebert (France)
12:12-12:30	Uterine transplantation M. Brannström (Sweden)

MAIN HALL

12:30-13:00 INDUSTRY SPONSORED SYMPOSIUM 3

See page 31

13:00-14:00 LUNCH BREAK – EXHIBITION VIEWING – POSTER VIEWING

15th Annual SERGS Meeting

June 8-10, 2023, Athens, Greece

	_^ N

SERGS

CADEMIC SESSION 2	
hairs: N. Bourdel (France), M. Heubner (Switzerland)	
Basic & advanced knowledge of anatomical spaces a neuropelviology B. Rabischong (France)	and
he role of robotic surgery in recurrent gynecologic . Gallotta (Italy)	al cancers
	asic & advanced knowledge of anatomical spaces europelviology . <i>Rabischong (France)</i> he role of robotic surgery in recurrent gynecologic

MAIN HALL

15:00-15:30 INDUSTRY SPONSORED SYMPOSIUM 4

See page 31

MAIN HALL

15:30-17:30	ONCOLOGICAL SESSION
	Chairs: Ch. lavazzo (Greece), F. Demirkiran (Turkey)
15:30-15:50	Robotic surgery in Endometrial cancer – Results and implications <i>V. Sioulas</i> (<i>Greece</i>)
15:50-16:10	Para-aortic staging: Who is eligible? P. Van Trappen (Belgium)
16:10-16:30	Robotic trachelectomy – Long term results – RACC trial H. Falconer (Sweden)
16:30-16:50	Early and advanced ovarian cancer – Mirrors study S. Butler-Manuel (UK)
16:50-17:10	Oncofertility and Robotics M. Heubner (Switzerland)
17:10-17:30	Human-centered palliative care in robotics A. Tserkezoglou (Greece)



Time indicated in EEST (UTC+2h)

Friday, 09 June 2023

	TIALE
16:00-17:00	ORAL & VIDEO PRESENTATIONS 3
	Chairs: R. Sinha (India), V. Kapetanakis (Greece)
16:00-16:06	Uterine manipulators, an unnecessary expense: Retrospective single centre study comparing intra-operative outcomes with and without a uterine manipulator in total robotic hysterectomy (TRH G. Yongue, O. Elyashiv, A. Olaitan, D. Chandrasekaran (UK)
16:06-16:12	Unidirectional Barbed Versus Single Layer Conventional Suture for Vaginal Cuff Closure in Robotic Hysterectomy: A prospective trial A. Bahadur, M. Ajmani, R. Mundhra, L. Chawla (India)
16:12-16:18	Da Vinci SP Robot-assisted myomectomy in patient with uterine didelphys J.E. Lee, Y.J. Lee, JY. Lee, E.J. Nam, S. Kim, Y.T. Kim, S.W. Kim (South Korea)
16:18-16:24	Minimal invasive abdominal sacral colpopexy and abdominal lateral suspension: a prospective, open-label, multicenter, non- inferiority trial E. Russo, M. Montt Guevara, K. Gorkem Sacinti, G. Misasi, M. Falcone, R. Morganti, L. Mereu, F. Dalprà, S. Tateo, T. Simoncini (Italy, Turkey & France)
16:24-16:30	A retrospective single-center analysis of the 1000 gynecologic robotic-assisted laparoscopic surgery cases A.J. Lee, SH. Shim, Y.J. Min, K.A. So, S.J. Lee, T.J. Kim (South Korea)
16:30-16:36	Robotic excision of stage 4 endometriosis: Combining technology with basic surgical steps S. Wali, N. Dixon, J. Ahmed, M. Kaur, A. Raza (UK)
16:36-16:42	Surgical treatment of colorectal endometriosis with NOSE technique in robotic surgery A. Popov, A. Fedorov, A. Koval, T. Khabibullakh, M. Belousov, Y. Sopova S. Tyurina, V. Troshina (Russia)
16:42-16:48	Comparison of perioperative outcomes of robotic, laparoscopic and abdominal myomectomy A.J. Lee, SH. Shim, J.Y. Hwang, K.A. So, S.J. Lee, T.J. Kim (South Korea)
16:48-17:00	Discussion

18:30-19:30 ACROPOLIS MUSEUM VISIT

See page 9

20:00-00:00 NETWORKING DINNER

See page 9





Time indicated in EEST (UTC+2h)



MAIN HALL

	lune 2023

	MAIN HALL
09:00-10:00	ORAL & VIDEO PRESENTATIONS 4
	Chairs: A. Vlachos (Greece), P. Hiridis (Greece)
09:00-09:06	Robotic removal of Neuroendocrine Tumor during hysterectomy <i>L. Del Secco, F. Papini, A. Panattoni, F. Massimello, T. Simoncini, V. Cela</i> (<i>Italy</i>)
09:06-09:12	A retrospective single-centre analysis of sentinel lymph-node biopsy in robot-assisted laparoscopic surgery for early-stage endometrial cancer F. Massimello, C. Maggiorano, C. Scandurra, A. Giannini, G. Noti,
	L. Sergiampietri, M. Caretto, F. Papini, A. Perutelli, P. Mannella, V. Cela, T. Simoncini (Italy)
09:12-09:18	Robotic assisted laparoscopic gynaecological and gynaecological oncological procedures: single surgeon experience S. Dhevi, R.R. Ranade, A. Kulkarni, T. James (India)
09:18-09:24	Implementation of robotic surgery for gynecological conditions: an initial report on patient safety from a large hospital in Italy T. Bignardi, M.L. Interdonato, L. Ceppi, L. Marchetta, M. Palucci, C.I. Aquino, M.G. Meroni (Italy)
09:24-09:30	Vesicovaginal fistula repair: a video demonstration of the robotically assisted (da Vinci X) laparoscopic approach E. Tsakos, E.M. Xydias, A.C. Ziogas, G. Karydas, V. Moros, V. Poulakis (Greece)
09:30-09:36	Sentinel lymph node mapping in robotic-assisted surgery for early-stage cervical cancer: IEO experience M. Gaiano, G. Schivardi, S. Bruni, I. Betella, F. Multinu, A. Garbi, M.T. Achilarre, V. Zanagnolo (Italy)
09:36-09:42	3D robotics <i>P. Giampaolino</i> (Italy)
09:42-09:48	The Video Endoscopic Inguinal Lymphadenectomy (Lateral VEIL) procedure A. Roy, S. Banerjee, J. Bhaumik (India)
09:48-10:00	Discussion

10:00-10:40	WHEN SOMETHING GOES WRONG	
	Chairs: V.Kapetanakis (Greece), R. Kimming (German M. Barahona (Spain)	y),
10:00-10:40	Complications - Horror videos (selected videos fror submitted in the website) <i>R. Kimming</i> (Germany), <i>M. Barahona</i> (Spain)	n the ones
		MAIN HALL
10:40-10:55	INDUSTRY SPONSORED TALK	
		See page 31
10:55-11:25	COFFEE BREAK – EXHIBITION VIEWING – POSTER VI	EWING
		MAIN HALL
11:25-12:45	INNOVATION (AUGMENTED REALITY, METAVERSE)	

11:25-12:45	INNOVATION (AUGMENTED REALTT, METAVERSE)
	Chairs: V. Zanagnolo (Italy), V. Chatzirafail (Greece), A. Protopappas (Greece)
11:25-12:45	Augmented reality: Paving the way for autonomous surgery N. Bourdel (France)
11:45-12:05	Metaverse, the beginning of a new era A. Stefanakis (Greece)
12:05-12:25	The use of ICG in endometriosis V. Cela (Italy)
12:25-12:45	The route of the lymphatic system of the uterus and the ovaries, visualized by ICG R. Kimmig (<i>Germany</i>)



Time indicated in EEST (UTC+2h)

Saturday, 10 June 2023

		MAIN HALL
12:45-13:45	ROBOTIC SURGERY BEYOND LIMITS	
	Chairs: F. Demirkiran (Turkey), F. Köse (Turkey)	
12:45-13:05	V-notes in robotics J. Baekelandt (Belgium)	
13:05-13:25	Pelvic floor reconstruction in complex cases T. Simoncini (Italy)	
13:25-13:45	Robotic Exenteration M. Nobbenhuis (UK)	

13:45-14:15 CLOSING CEREMOMY: Presidential Address - Invitation to SERGS 2024 - Awards

T. Ind SERGS Past President

- V. Zanagnolo SERGS 2023-2025 President
- V. Chatzirafail SERGS 2023 Chair
- P. Coronado SERGS 2024 Chair

POSTER PRESENTATIONS CATALOGUE

PP01	Robot-assisted versus conventional laparoscopic radical hysterectomy in cervical cancer stage IB1 S.I. Kim (South Korea)
PP02	Intraoperative ureter localization with ICG in robotic hysterectomy: Unilateral non-functioning kidney due to deep infiltrating endometriosis
	J. Lee , Y.J. Chung, J. Song, M.J. Kim, MR. Kim (South Korea)
PP03	Robotic single-site hysterectomy has shorter learning curve than laparoendoscopic single-site hysterectomy: evaluated by cumulative summation (CUSUM) analysis J. Paek, S.H. Yum, S.R. Dong, K. Hwang (South Korea)
PP04	Enhanced Recovery after Single-Site Robotic Staging Surgery in Patient with Endometrial Cancer K.H. Lee, S.H. Cho (South Korea)
PP05	The influence of proficiency-based progression training on peri- operative and survival outcomes in robot-assisted laparoscopic surgery for endometrial cancer: an observational cohort study A.A. Sickinghe, M.A.E. Nobbenhuis, E.J.T. Nelissen, O.M. Heath, T.E.J. Ind (UK and Netherlands)
PP06	Fellowship robotic surgical training: can the general gynaecology registrar become an independent robotic surgeon within one year? <i>R. Flint, S. Wali, J. Ahmed (UK)</i>
PP07	Same-day discharge robotic gender-affirming hysterectomy - A single centre experience S. Wali, R. Flint, A. Raza, R. Cartwright, J. Ahmed (UK)
PP08	Robot assisted vescico-vaginal repair after cervical conization <i>M.L. Interdonato</i> , T. Bignardi, V.Matera, M. Palucci, L. Ceppi, C. Quatrale, M.G. Meroni (Italy)
PP09	En-Bloc resection of sentinel lymph nodes with the hysterectomy specimen M. Nikolopoulos, V. Mitsopoulos, M. Pickering, A. Innamaa, J. Lippiatt, I. Biliatis (UK)
PP10	Initial experience with the da Vinci SP robot-assisted surgical staging for endometrial cancer: a retrospective comparison with conventional laparotomy K. Seon, Y. Lee, J. Lee, E. Nam, S. Kim, Y. Kim, S. Kim (South Korea)

MAIN HALL



POSTER PRESENTATIONS CATALOGUE

PP11	Patients' Safety during the Early Development of Robotic Service in a Tertiary Gynaecologic Oncology Centre P. Korompelis, D. Illiman, V. Cassar, S. Dickens, S. Rundle, A. Kucukmetin (UK)
PP12	Comparison of perioperative and anatomical outcomes using two generations of robotic platforms for sacrocolpopexy: a retrospective cohort study A. Giannini, C. Zito, A. Panattoni, U. Perrone, E. Russo, G. Misasi, R. Morganti, M. Caretto, P. Mannella, T. Simoncini (Italy)
PP13	Tips and tricks of safe ureterolysis A. Raza , T. Bainton, S. Wali, N. Dixon, J. Ahmed, M. Kaur (UK)
PP14	Robotic Type 2 Radical Hysterectomy R.S. Shruthi Dhevi, G.R. Abhirami, S. Bharathi, R.R. Ranade (India)
PP15	Da Vinci Robot-Assisted Multi-fibroid Myomectomy R. Karkia , C. Uwins, J. Chatterjee (UK)
PP16	Robotic assisted surgery in deep infiltrative endometriosis R. Ranade, G.R. Abhirami, S. Dhevi, S.M. Saraswat (India)

PP17 Interval disease surgery by robotic approach in ovarian cancer C. Ortega, S. Fernández, M. Barahona, L. Martí, J. Ponce, J.C. Torrejón (Spain)

FACULTY LIST

Nikolaos Akrivos Session Chair | Greece

Jan Baeklandt Speaker | Belgium

Dimitrios Baltogiannis Session Chair | Greece

Marc Barahona Speaker | Spain

Dimitrios Bolovis Speaker | Germany

Nicolas Bourdel Speaker | France

Matts Brännström Speaker | Sweden

Simon Bulter-Manuel Speaker | UK

Michel Canis Speaker | France

Vito Cela Speaker | Italy

Vasiliki Chatzirafail

Conference Chair | Greece

Pluvio Coronado Speaker | Spain

Fuat Demirkiran Session Chair | Turkey

Nick Elkington Speaker | UK

Henrik Falconer Speaker | Sweden

Sergi Fernandez YEARS Speaker | Spain Valerio Gallotta Speaker | Italy

Daniel Galvin YEARS Speaker | Ireland

Thomas Hebert Speaker | France

Martin Heubner Speaker | Switzerland

Georgios Hilaris Session Chair | Greece

Charlotte Chollet YEARS Speaker | France

Christo lavazzo Session Chair | Greece

Thomas Ind Speaker | UK

Ralf Joukhadar Speaker | Germany

Manou Kaur YEARS Speaker | UK

Rainer Kimmig Speaker | Germany

Faruk Köse Speaker | Turkey

Ioannis Koutoukos Session Chair | Greece

Konstantinos Lathouras Speaker | Greece

Angelo Maggioni Speaker | Italy

Liliana Mereu Speaker | Italy **Alberto Munoz** YEARS Speaker | Spain

Marielle Nobbenhuis Speaker | UK

Mona Orady Speaker | USA

Nikolaos Plevris Session Chair | Greece

Jordi Ponce Speaker | Spain

Benoit Rabischong Speaker | France

Tommaso Simoncini Speaker | Italy

Rooma Sinha Session Chair | India

Anil Tailor Speaker | UK

Elias Tsakos Session Chair | Greece

Aliki Tserkezoglou Speaker | Greece

Christina Uwins YEARS Speaker | UK

Philippe Van Trappen Speaker | Belgium

Vanna Zanagnolo Speaker | Italy





SPONSORS' ACKNOWLEDGEMENT

The SERGS 2023 Annual Meeting gratefully acknowledges the support of the below industry:

Sponsors & Exhibitors







Medtronic

surgicalscience



HOLOGIC®





Exhibitors



INDUSTRY SPONSORED SESSIONS

-	June 2023	MAIN HALL
14:00-14:30	INDUSTRY SPONSORED SYMPOSIUM 1	
	Use of Air Seal for low pressure robot assisted Gynae-oncology surgery: The Guildford experience of 2000 cases since 2010	Sponsored by
	Speaker: Simon A. Butler-Manuel (UK)	
		MAIN HALL
16:00-16:30	INDUSTRY SPONSORED SYMPOSIUM 2	
	How da Vinci technology improves the	Sponsored by
	endoscopic capabilities of a surgeon? Speaker: Jordi Ponce (Spain)	INTUĬTIVE
Friday, 09 Jui		MAIN HALL
12:30-13:00	INDUSTRY SPONSORED SYMPOSIUM 3	
	Uterine manipulators in robotic endometriosis surgery Speaker: Barry Whithlow (UK)	Sponsored by CooperSurgical
	endometriosis surgery	
15:00-15:30	endometriosis surgery	CooperSurgical
15:00-15:30	endometriosis surgery Speaker: Barry Whithlow (UK)	CooperSurgical
15:00-15:30	endometriosis surgery Speaker: Barry Whithlow (UK) INDUSTRY SPONSORED SYMPOSIUM 4 When HugoTM becomes a habit - Highlights of over 200 cases	CooperSurgical
15:00-15:30 Saturday, 10	endometriosis surgery Speaker: Barry Whithlow (UK) INDUSTRY SPONSORED SYMPOSIUM 4 When HugoTM becomes a habit - Highlights of over 200 cases Speaker: Francesco Fanfani (Italy)	CooperSurgical

Details not available at the time of printing

15th Annual SERGS Meeting

ISLEACADEMY



AirSeal[®] and Insufflation

Transforming Robotic and Laparoscopic Surgery



AirSeal[®] Access Ports

Providing valve-free, unimpeded access to abdominal cavity and intact specimen removal



AirSeal[®] Filtered Tubing Sets

Maximize performance with single, dual, or tri-lumen filtration in three unique operating modes

Powered by




Robotic Surgery



BEST MEDICAL TECHNOLOGY PRODUCT OF THE DECADE Da Vinci Xi Define a new standard.







Μαιευτική/ Γυναικολογική Κλινική

www.mitera.gr | 😭 🙆 💼 🖸

Παιδιατρική

Κλινική

ΜΗΤΕΡΑ Ερυθρού Σταυρού 6, 151 23 Μαρούσι, Τ: 210 6869 000

Γενική Κλινική

ΜΗΤΕΡΑ. κατάλληλο για όλους

Ένα νοσοκομείο όχι μόνο για τη μητέρα και τη γυναίκα, αλλά για κάθε ασθενή, όποιο ζήτημα υγείας αντιμετωπίζει. Διαθέτοντας τρεις άρτια οργανωμένες κλινικές, τη Μαιευτική/ Γυναικολογική, την Παιδιατρική και τη Γενική Κλινική, παρέχει υψηλού επιπέδου υπηρεσίες υγείας 24/7, 365 ημέρες το χρόνο.

A new era of robotic-assisted surgery

At Medicaroid, we aim to enable healthier, happier lives for everyone. Thus, we empower surgeons to perform at their best – through our state-of-the-art surgical system hinotori[™], made in Japan and derived from a wealth of robotics development experience: Medicaroid was born as a joint venture between Kawasaki Heavy Industries and Sysmex.

medicaroid.com

Learn more about the latest surgical robot from Japan, come and follow us on LinkedIn



ΟΜΙΛΟΣ ΕΥΡΩΚΛΙΝΙΚΗΣ Είσαι στο Κέντρο!

Η πιο Αξιοπιχτη επιλογή ΥΓΕΙΑΣ

Καινοτομία Ποιότητα Εξειδίκευση

Με κέντρο τον άνθρωπο



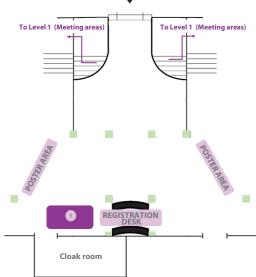
VENUE & EXHIBITION FLOORPLANS

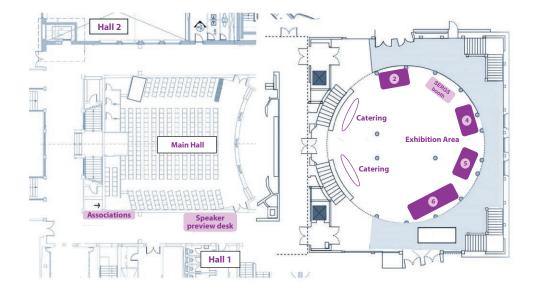
MAIN ENTRANCE Ground Floor

Entrance from Syggrou Ave.



BOOTH #1: Intuitive Surgical BOOTH #2: Surgical Science BOOTH #4: Cooper Surgical BOOTH #5: CONMED BOOTH #6: SofMedica









NOTES

38

NOTES

15th Annual SERGS Meeting

conference.sergs.org

16

th

Annual SERGS MEETING

FFF

6th- 8th JUNE 2024, MADRID, SPAI

111



Society of European Robotic Gynaecological Surgery